Report on HFR - Cosyna Historical data files QA/QC

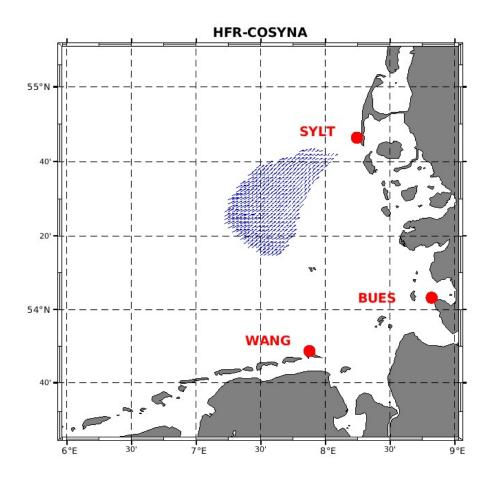
Data provider information:

- contributors name: Jochen Horstmann; Jan Widera
- contributors contact: jochen.horstmann@hzg.de; widera@helzel.com
- acknowledgements: The COSYNA HF Radar Network has been installed and maintained jointly by the Helmholtz Zentrum Geesthacht and Helzel Meestechnik GMBH.

System: Cosyna
Site: BUES
Data set: Radials

Data source: Radials from the provider

Period: **2019-Nov-13 - 2021-Dec-15**



INFO ON QA/QC Settings and Calibration for info time: 13-Nov-2019 to 15-Dec-2021

%%% AVRB_QC info:

OceanSITES quality flagging for Average Radial Bearing QC test. Thresholds set to [0-360] deg.

%%% CSPD_QC info:

OceanSITES quality flagging for Velocity threshold QC test. Threshold set to 1.2 m/s.

%%% DEPH_QC info:

OceanSITES quality flagging for depth coordinate.

%%% MDFL_QC info:

OceanSITES quality flagging for Median Filter QC test. Threshold set to 5 km, 30 deg, 1 m/s,

%%% owtr QC info:

OceanSITES quality flagging for Over-water QC test.

%%% POSITION_QC info:

OceanSITES quality flagging for position coordinates.

%%% RDCT_QC info:

OceanSITES quality flagging for Radial Count QC test. Thresholds set to 200 vectors.

%%% TIME QC info:

OceanSITES quality flagging for temporal coordinate.

%%% VART QC info:

OceanSITES quality flagging for variance threshold QC test. Threshold set to 1 m2/s2.

%%% Calibration info: 2007-02-09T00:00:00Z

RESULTS OF HIST DATA INSPECTION

General comments:

Marked data gap by the end of 2020 and start of 2021. Smaller but considerable gaps around August 2020, May 2021 and October 2021.

The "number of good data" is quite variable.

The AVRB_QC thresholds is set to [0-360] degrees and it should be adequate by the provider for a better functioning of this QC.

There are not data available in 2022 for the EU HFR node.

year	General comment	Periods to be reflagged	Reason for new flagging	Sugg. Flag	
After ex	After exchanges with the provided the following periods where reflagged:				
Year	General comment	Periods to be reflagged	Reason	New	
				Flag	

During the analyzed period the spatial/temporal coverage of the system is similar.

Spatial Coverage vs. Temporal coverage: objective of USCG 80-80% data availability

Period	General comments	Nb. analysed hours	80%-80% obj.
2019	46.63 % spatial availability 80% of time	41*	n
2020	28.83 % spatial availability 80% of time	286*	n
2021	39.45 % spatial availability 80% of time	241*	n

^{*}A subsample dataset (1 hour per 8 available hours) has been analysed for plotting purposes

Annex I Applied QA/QC tests

	ied QA/QC te		
QC Flag Variable name	Short name	Short description	
-	Syntax	Syntax check: this test will ensure the proper formatting and the existence of all the necessary fields within the total NetCDF file. This test is performed on the NetCDF files and it assesses the presence and correctness of all data and attribute fields and the correct syntax throughout the file. This test is performed by the European HFR Node before pushing data to the distribution platforms.	
AVRB_QC	Average Radial Bearing	Average Radial Bearing: this test labels the entire data file with a 'good_data" flag if the average radial bearing of all the vectors contained in the data file lies within a specified margin around the expected value of normal operation. Otherwise, the data file is labeled with a "bad_data" flag. The value of normal operation has to be defined within a time interval when the proper functioning of the device is assessed. The margin has to be set according site-specific properties. This test is applicable only to DF systems. Data files from BF systems will have this variable filled with "good_data" flags (1) and the explanation "Test not applicable to Beam Forming systems" in the comment attribute.	
CSPD_QC	Velocity Threshold	Velocity Threshold : this test labels radial velocity vectors whose module is bigger than a maximum velocity threshold with a "bad data" flag and total vectors whose module is smaller than the threshold with a "good data" flag.	
MDFL_QC	Median Filter	Median Filter : for each source vector, the median of all velocities within a radius of <rclim> and whose vector bearing (angle of arrival at site) is also within an angular distance of <anglim> degrees from the source vector's bearing is evaluated. If the difference between the vector's velocity and the median velocity is greater than a threshold, then the vector is labeled with a "bad_data" flag, otherwise it is labeled with a "good_data" flag.</anglim></rclim>	
OWTR_QC	Over Water	Over water: This test labels radial vectors that lie on land with a "bad data" flag and radial vectors that lie on water with a "good data" flag.	
RDCT_QC	Radial Count	Radial Count: test labeling the entire data file having a number of radial velocity vectors bigger than the threshold with a "good data" flag and data file having a number of radial velocity vectors smaller than the threshold with a "bad data" flag.	
TIME_QC	Temporal Derivative	Temporal Derivative: for each radial bin, the current hour velocity vector is compared with the previous and next hour ones. If the differences are bigger than a threshold (specific for each grid cell and evaluated on the basis of the analysis of one-year-long time series), the present vector is flagged as "bad data", otherwise it is labelled with a "good data" flag. Since this method implies a one-hour delay in the data provision, the current hour file should have the related QC flag set to 0 (no QC performed) until it is updated to the proper values when the next hour file is generated.	

VART_QC	Threshold	Variance Threshold: this test labels radial vectors whose temporal variance is bigger than a maximum threshold with a "bad data" flag and total vectors whose temporal variance is smaller than the threshold with a "good data" flag. This test is applicable only to Beam Forming (BF) systems. Data files from Direction Finding (DF) systems will apply instead the "Temporal Derivative" test reporting the explanation "Test not applicable to Direction Finding systems. The Temporal Derivative test is applied." in the comment attribute.
QCflag	Overall QC	Derivative test is applied. In the comment attribute.

Annex II QC Flags

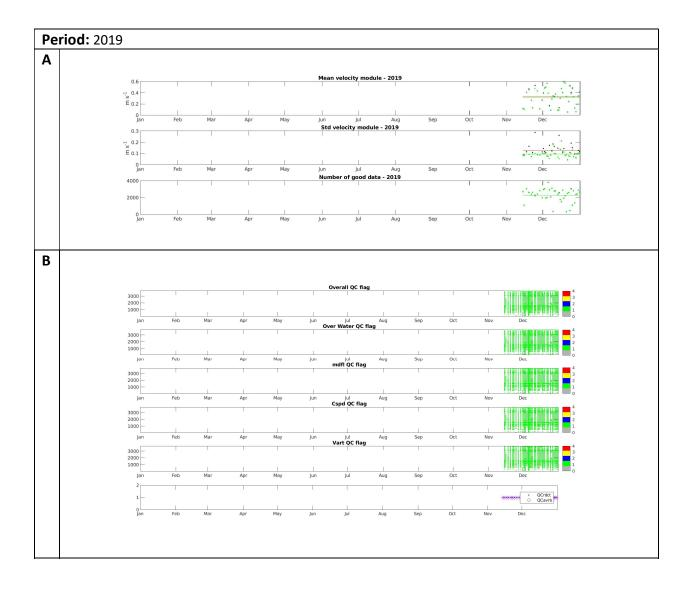
Code	Meaning	Comment
0	No QC was performed	-
1	Good data	All real-time QC tests passed.
2	Probably good data	_*
3	Bad data that are potentially correctable	These data are not to be used without scientific correction.*
4	Bad data	Data have failed one or more of the tests.
5	Value changed	Data may be recovered after transmission error.
6	Not used	-
7	Nominal value	-
8	Interpolated value	Missing data may be interpolated from neighbouring data in space or time.
9	Missing value	-

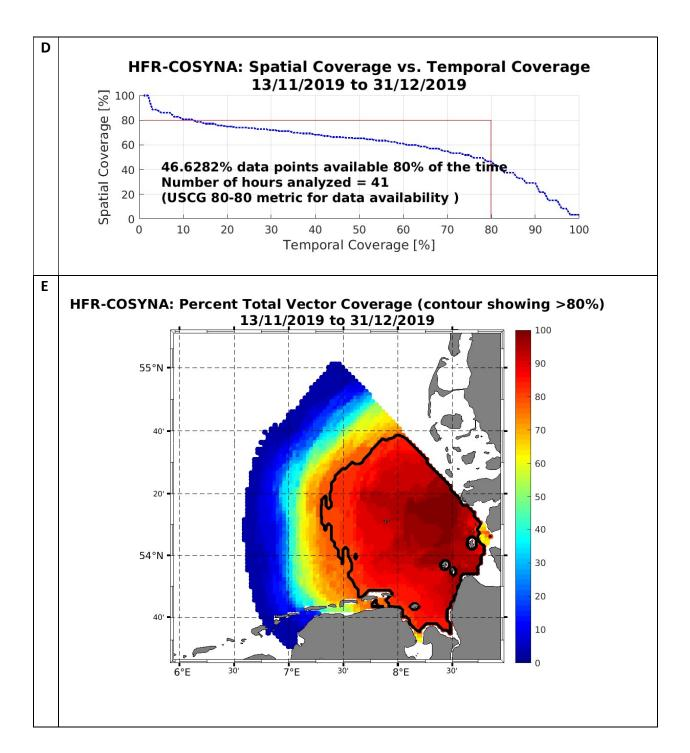
^{*}These two are to be used after examination of the hist data sets and exchanges with the data provider

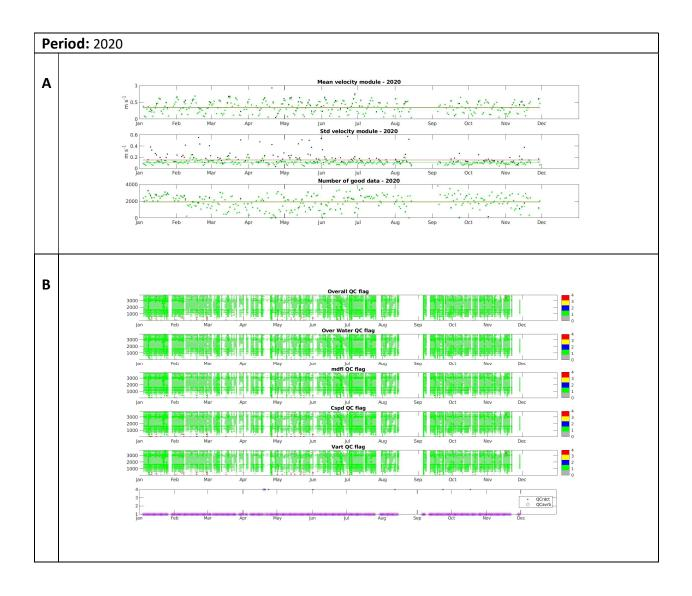
Annex III Figures for the QA/QC tests

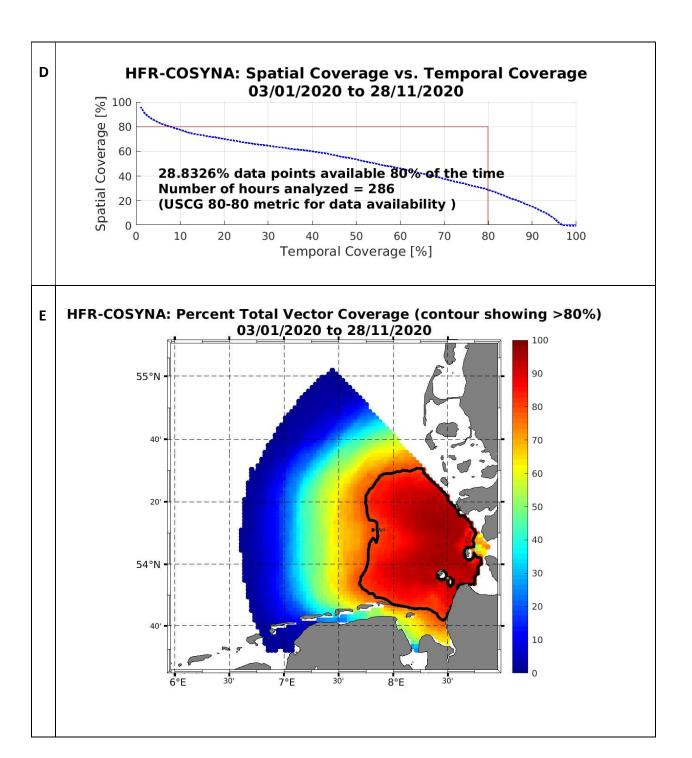
Fig A – Temporal series of the spatial average of the current velocity module (top panel), its standard deviation (middle panel) and the grid points of the total coverage (bottom panel). Black dots are the values obtained considering all the data in the domain, in green those considering only data with QC flag =1 (good data).

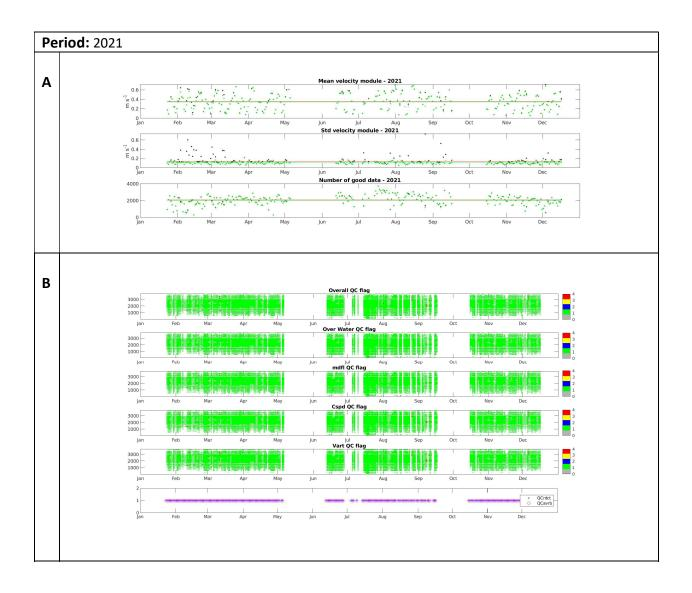
- Fig B Temporal series of the QC flags for all the grid nodes with data
- Fig D Spatial (x-axis) vs. temporal (y-axis) coverage 80/80 annual metric. Allows to check if the system has reached the goal of providing surface currents over the 80% of the area during 80% of the time.
- Fig E Map of the % of availability of data in each grid point and contour showing the area of temporal availability >80%
- * The "Fig C" is not missing; these letters have been assigned on purpose, to be in accordance with total figure names (where there are also Fig C and Fig F, which are no relevant in the radial case)

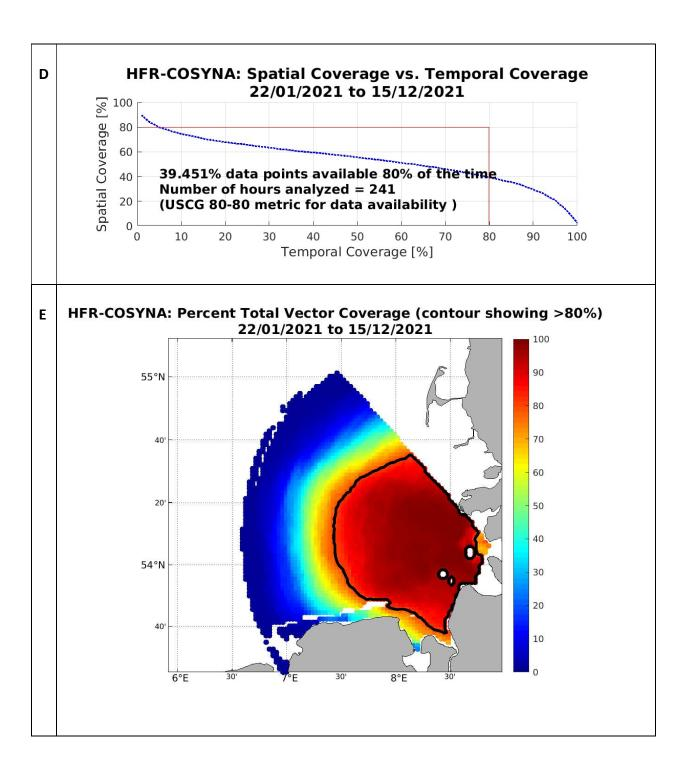












Version of the report	Changes made by	Nature of changes
VR2021_04	L. Solabarrieta & A. Rubio	Report generation
V_R2023_05	L. Solabarrieta & I. Manso	Version updated for 2019-2022

Contact the EU HFR general Node email for more information about this report: euhfrnode@azti.es Other possible contacts: lsoabarrieta@azti.es; arubio@azti.es; <a href="mailto:jm